

# SITE SECURITY SOLUTIONS

- **I** SITE SECURITY FENCING
- I VEHICLE ACCESS GATES
- I PEDESTRIAN GATES
- I PEDESTRIAN BARRIERS
- I SITE ACCESS CONTROL GATES
- I TRAFFIC MANAGEMENT

# OUR MISSION



# SALES & SERVICE TEAM CONTACTS



We provide construction equipment and supplies to the people building New Zealand. We walk in their boots to understand their needs and give them more construction time.

### WE IMPORT & SELL DIRECT

SAVING YOU MONEY

### SERVICE WORKSHOPS

TO GUARANTEE AFTER SALES PARTS & SERVICE

### **HUGE STOCK HELD**

ELIMINATING BACK ORDERS & SUPPLY ISSUES - WE GUARANTEE DELIVERY

#### **RAPID DELIVERY**

THROUGH OUR OWN IN-HOUSE FREIGHT SERVICE

Jay Suckling 021 228 2864 B&C - Civil Sales Lower North & South Island Sales jay.suckling@powerpac.co.nz

William Ford 021 573 843 Concrete Sales Manager Lower North Island william.ford@powerpac.co.nz

Tammi Deck 0800 23 57 89 Customer Support Manager Lower North Island tammi.deck@powerpac.co.nz

Jon Price 022 460 3892 Lower South Island Sales jon.price@powerpac.co.nz

#### Ben Suckling 021 917 073

B&C - Civil Sales Upper North Island ben.suckling@powerpac.co.nz

Chase Stanners 021 523 813 B&C Sales Upper North Island chase.stanners@powerpac.co.nz

Grayson Kira 022 651 7481 B&C Sales Upper North Island grayson.kira@powerpac.co.nz

Daniel Frietman 022 018 2215 Civil Sales Upper North Island daniel.frietman@powerpac.co.nz

#### **Brandon** Wiener

**022 199 3763** Signage Sales Upper North Island brandon@powerpac.co.nz



## Reasons to activate your online account:

# POWERPAC ONLINE

Our site provides you with a secure way to pay and our checkout process is incredibly easy and straightforward.

Adding your Purchase Order Number is easy, and you will receive notifications when your order is being processed, shipped and delivered.

Unlock the advantages of a partnership account with us today!

Your company may already be a partner, so visit our website to request access, or simply set up your partner account.

We also have a great customer service team ready to answer any questions may have.

Our team is well-versed in the building industry and can provide expert advice to help you make the best purchasing decision be it on live chat, on the phone or by email.



### PARTNERSHIP RATES

Get access to your special rates on our website



## **SITE TAXI**

Solutions Delivered Fast via our site taxi



## 30 DAY CREDIT ACCOUNT

Have the convenience of paying on account at the end of each month

# OUR SERVICE TO YOU

# We've got New Zealand covered

AUCKLAND 82 McLaughlins Rd, Wiri

WELLINGTON 3 Mohuia Cres, Porirua

CHRISTCHURCH V 115 Hayton Rd, Wigram

# WE ALSO SPECIALISE IN SUPPLYING THE PACIFIC:

FIJI | SAMOA TONGA | CHATHAM ISLANDS COOK ISLANDS | VANUATU NIUE | NEW CALEDONIA



**POWERPAC.CO.NZ** 



# SOLUTIONS DELIVERED FAST

Our commitment to you is "Solutions Delivered Fast".

We're all about putting you first and making sure you have the solutions you need on time to ensure that you keep your project moving.

**SITETAXI** is our in-house direct to Site Delivery Service.

The Site Taxi Team motto is "You order it & we'll deliver it".

With over 100,000 stock items across our distribution centres in Auckland, Wellington & Christchurch our Site Taxi Team can keep our promise to you "Solutions Delivered Fast".

## AUCKLAND

SITE TAXI DELIVERY ASSETS	SITE TAXI - SERVICE OPTION	<b>3RD PARTY FREIGHT OPTION</b>	CUSTOMER COLLECTIONS
VAN	Urgent Delivery Service - 2 hr on demand	NZC- next day delivery to main centers	Depot open from 7.30am - 4.30pm
TRUCK 1: 4M DECK	Order by 9 am for delivery by 4pm	Mainfreight - 2 - 3 day delivery	
TRUCK 2: 7M DECK	Order by 2pm for delivery by 10am		

## **WELLINGTON**

SITE TAXI DELIVERY ASSETS	SITE TAXI - SERVICE OPTION	<b>3RD PARTY FREIGHT OPTION</b>	CUSTOMER COLLECTIONS
VAN	Urgent Delivery Service - 2 hr on demand	NZC- next day delivery to main centers	Depot open from 7.30am - 4.30pm
TRUCK	Order by 9 am for delivery by 4pm	Mainfreight - 2 - 3 day delivery	
HIAB - CRANE TRUCK	Order by 2pm for delivery by 10am		

## I CHRISTCHURCH

SITE TAXI DELIVERY ASSETS	SITE TAXI - SERVICE OPTION	<b>3RD PARTY FREIGHT OPTION</b>	CUSTOMER COLLECTIONS
UTE	Site Taxi Service available on demand	NZC- next day delivery to main centers	Depot open from 7.30am - 4.30pm
HIAB - CRANE TRUCK	Next Day Delivery	Mainfreight - 2 - 3 day delivery	

# **TEMPORARY FENCING & ACCESSORIES**

#### **I GALVANISED FENCE PANELS**

SKU: TF-242132

- 2.1m H x 2.4m W panels
- Frame: 32mm overall diameter & 2mm wall thickness
- Pre-galvanised pipe 42 microns Av.
- Mesh fill: 4mm horizontal, 4mm vertical 120mm x 55mm spacing
- Weight: 17kg



#### **I FENCE FOOT**

SKU: TF-FOOT32



I FENCE BRACE





**I COUPLING JOINER** SKU: TF-CLAMP32



## I HINGE COUPLER

SKU: TF-HINGE32



I GATE WHEEL POST SKU: TF-GAW



I POWERPAC.CO.NZ

# TEMPORARY FENCE PANELS

# 5 REASONS WHY

#### 1. HOT DIPPED GALVANISED FRAME

Ensuring a long-lasting, corrosion-resistant fence.

Weight: 17kg

#### 2. 3 POINT WELDED GUSSETS

Enhances the structural integrity of the fence.

#### 3. HEAVY WALL GALVANISED TUBE

The most robust and durable fencing framework.

#### 4. ANTICLIMB MESH

Your extra layer of site security.

#### 5. MULTIPLE FEET OPTIONS

Adaptable and easy to install in various locations.

PLASTIC CONCRETE FILLED FOOT

BOLT DOWN FENCE FOOT

FENCE SUPPORT BRACE

SCAN TO SEE ONLINE

POWERPAC.CO.NZ

# **ACCESS GATES**

#### **I PEDESTRIAN PANELS**

SKU: 6101-PG

- Supplied with wheels
- 1.2m gate width




#### **I PEDESTRIAN GATES**

SKU: 6101-PAG

- Built-in style, no need for wheels, good for rough terrain
- 1.2m gate width





### **I CONSTRUCTION BARRIERS**

SKU: 6101-CCBO2212

- 1200mm H x 2200mm L, 25mm diamond mesh
- Supplied with 2 x Steel feet



#### **I CROWD CONTROL BARRIERS**

SKU: 03-1000 ORANGE SKU: 03-1000 GALV


- 1200mm H x 2200mm L
- Available in painted orange or galvanised finish



### **I SITE ACCESS POINT**

SKU: 6101-SAP1


- 2.5m H x 2.3m W
- 1.2m wide egress
- Galvanised finish
- 32mm diameter tube



### I SITE ACCESS POINT WITH GATE

SKU: 6101-SAP2

- 1.2m H x 3.2m W
- Galvanised finish
- 25mm diameter tube
- Interlocks with construction barriers



# TRAFFIC MANAGEMENT



### I CONE BARRIER BAR

SKU: 6174-TCBYB

- Length: 1320 2160mm
- 20 per box






SKU: 6174-TTBL

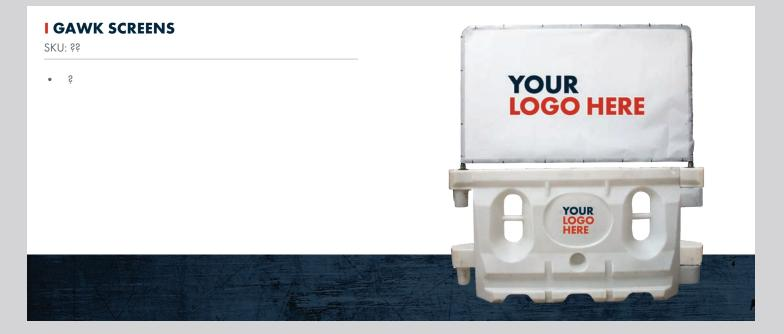
750mm & 900mm high
Hi-vis orange

#### **I WATER FILLED BARRIER**

SKU: 14-CB15

- 2000mm long x 1000mm high
- Weight capacity 220kg
- Heavy duty plastic
- Water fillable
- Threaded bung for fast water discharge
- Available in orange & white
- Inquire about personalized branding





I POWERPAC.CO.NZ